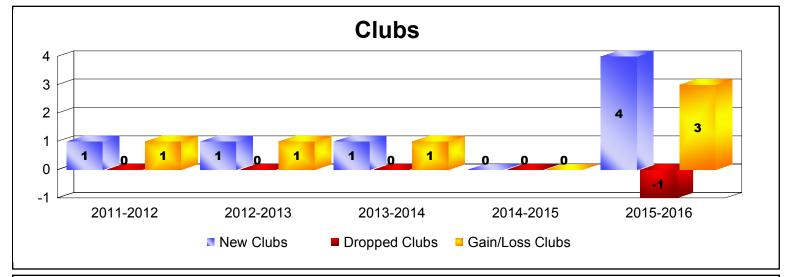
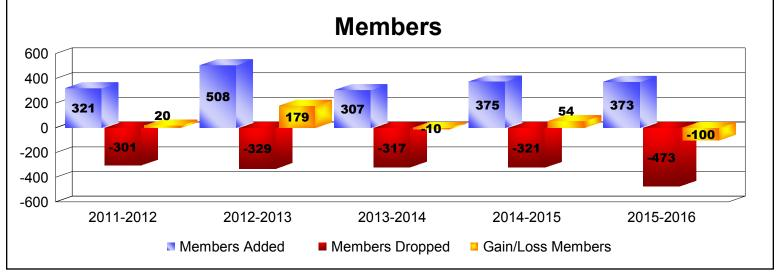
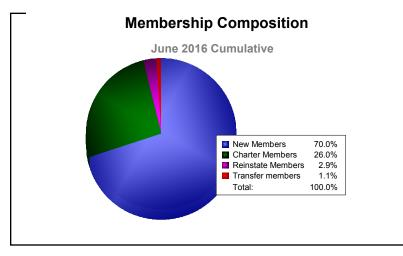
District 320 C

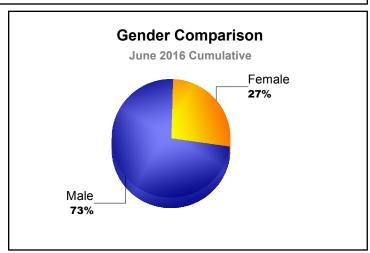
As of June 2016 Cumulative

Year	New Clubs	Dropped Clubs	Gain/ Loss Clubs	New Members	Charter Members	Reinstate Members	Transfer Members	Total Member Added	Total Members Dropped	Gain/ Loss Members
2011-2012	1	0	1	220	75	17	9	321	-301	20
2012-2013	1	0	1	371	51	76	10	508	-329	179
2013-2014	1	0	1	253	38	5	11	307	-317	-10
2014-2015	0	0	0	316	9	42	8	375	-321	54
2015-2016	4	-1	3	261	97	11	4	373	-473	-100
Average	1	0	1	284	54	30	8	377	-348	29









MBR0065 Page 1 of 1 9/15/2016 10:45:32AM